



Solid State Digital Hour Meters & Counters:

700 Series















Solid State Digital Hour Meters & Counters



The Curtis 700 Series are highly reliable solid state hour meters and counters that offer an unprecedented combination of patented technology, performance, reliability and value.

MODEL 700: 2-Wire Hour Meter, displays only when powered. Available in AC/DC.

MODEL 701: 3-Wire Hour Meter, has a provision or continuous display. Available in AC/DC and DC-only.

MODEL 703: Pulse Counter. Available in AC/DC and DC-only.

A wide variety of industrial and commercial applications, including scheduled maintenance, warranty and leasing – for medical equipment, transport and industrial vehicles and other industrial equipment.

FEATURES

- ► All-8's LCD function test: each digit displays an eight for one second after power-up.
- Attractive 6-digit LCD 5mm or 7mm high digits (7mm with optional backlighting) are much easier to read than electromechanical meters, which have only 3mm high digits.
- Silent operation no moving parts. Eliminates annoying gear and motor noise.
- Exceptional reliability due to nonvolatile memory (EEPROM) which retains data for 25+ years.
- Wide voltage ranges, for example, one unit can be powered from 75 to 270 VAC anywhere between 48 and 440 Hz – ideal for distribution and worldwide markets without having to stock multiple model types.
- Electrical reset (optional).
- Available in ten case styles all fit in standard hour meter/counter cutouts.
- Multiple mountings available Metal U-bracket, "U" clamp/stud (D, Q, R and S cases), flange mount with hardware (F, T, J cases), or mounting clip (L, Y, Z, cases).
- Backlit units allow external illumination control, i.e., on/off or dimmer (12 VDC only).
- Flashing hourglass icon indicates when the hour meter is accumulating time.
- Memory will arm only when power has been applied for five seconds (with no loss of time or counts).
- Low power consumption.
- UL and CE* recognized.



HOURS

^{*}This product is excluded from CE EMC testing and, if CE marking is required, must only be sold to OEMs completing machine level EMC testing for CE certification.

3

Solid State Digital Hour Meters & Counters

SPECIFICATIONS

Case Style	Bezel Shape	Lens Material	Case Material	IP Rating Front/ Rear	Termination	UL5/ CE	Suggested Panel Cutout mm
D	Rectangular	Acrylic	ABS	65/50	3/16" Spade	Yes	45.0 x 22.2
F/T	Hexagonal	Acrylic	ABS	65/65	Spade ⁷	Yes	36.8 x 24.1
J	Hexagonal	Acrylic	ABS	65/65 ¹	Packard (4 pin) ³	Yes	36.8 x 24.1
L	Rectangular	Polycarbonate	Polycarbonate	65/40	55/40 Molex ⁴		36.8 x 24.1
Q	Round	Glass	Polycarbonate	65/50 ⁶	1/4" Spade	Yes	ø52 (ø2–1/16)
R (5mm)	Round	Glass	Polycarbonate	65/50	3/16" Spade	Yes	ø52 (ø2–1/16)
R (7mm)	Round	Polycarbonate	Polycarbonate	52/50	2/50 1/4" Spade		ø52 (ø2–1/16)
S	Square	ABS	ABS	2.35	1/4" Spade	Yes	45.0 x 45.0
Υ	Rectangular	Acrylic	ABS	65/65 ¹ Packard (4 pin) ³		Yes	36.8 x 24.1
Z	Rectangular	Acrylic	ABS	65/65	5/65 1/4" Spade		36.8 x 24.1



Solid State Digital Hour Meters & Counters

SPECIFICATIONS

Display	6 digit LCD, 5 or 7mm high, 6 o'clock viewing angle
Range & Resolution	Hour meters: 99,999.9 hours Counters: ±1 count
Accuracy	0.1% Counters: ±1 count
Humidity	95%, non-condensing at 38°C
Operating Temperature	-40°C to +85°C (-40°F to +185°F)
Storage Temperature	−50°C to +85°C (−58°F to +185°F)
Mechanical Shock	SAE J 1378, 55g
Mechanical Vibration	SAE J 1378, 20g
Operating Frequency (AC powered units)	48 to 440 Hz
Memory	Main power must be applied for 5 seconds to arm memory (with no loss of time/counts). EEPROM, data retained for 25+ years without power
Current Consumption (Power Terminals)	0.5mA max. @ 5VDC (0512D models) 0.8mA max. @ 12VDC (1248D models) 1.0mA max. @ 120VAC 2.0mA max. @ 230VAC
Input Signal (DC-only)	Counters (703 only): 500 Hz. max., 50% duty cycle (1ms low, min., between consecutive highs)
Input Signal (AC/DC)	Hour meters (701 only): Power must be applied for 0.5s, min., to accumulate time
Reset	50ms min. at operating voltage. Main power must be applied for a minimum of 250ms prior to reset signal

EMC

Emissions

Designed to meet: EN 61000-6-4

Radiated Emissions: EN55011:2007, EN55022:2006 Conducted Emissions: EN55011:2007, EN55022:2006

Immunity

Designed to meet: EN 61000-6-2

ESD: EN 61000-4-2:1995

Regulatory Approvals

Radiated Immunity

EN 61000-4-3:2006

UL: UL recognition to UL 583

Transients: EN 61000-4-4:2004

Conducted: EN 61000-4-6:2007

Voltage Interruptions: EN 61000-4-11:2004

Surge: EN 61000-4-5:2005

CE: The product complies with the requirements of the RoHS directive 2015/863/EU (RoHS 3). This product is excluded from CE EMC testing and, if CE marking is required, must only be sold to OEMs completing machine level EMC testing for CE certification.

NOTES:

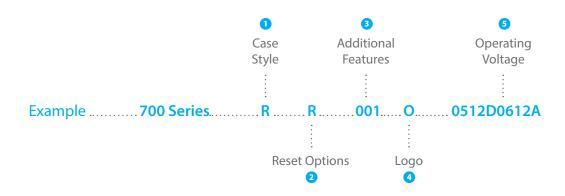
- 1. Mating connector must be installed.
- 2. Equivalent to Delphi-Packard connector P/N 12162000 2-pin.
- 3. Equivalent to Delphi-Packard connector P/N 15336035 4-pin.
- 4. Equivalent to Molex connector P/N 43045-0412.

- 5. UL files AU1841 and E45175.
- 6. R(5mm) and Q housings also available in a 65/65 version (see model encodement).
- 7. F= 1/4", T= 3/16"



Solid State Digital Hour Meters & Counters

MODEL NUMBER ENCODING



 3 ADDITIONAL FEATURES

4 LOGO

700	(2-wire hour meter, AC/DC only
701	(3-wire hour meter,AC/DC or DC-only
703	(3-wire counter, AC/DC or DC-only)

D	R		Elo atrico II.			
F/T	S	R	Electrically resettable			
J	Υ					
L	Z	N ¹	Non-			
Q ¹			resettable			

001	5mm, non-backlit display (Standard)
091	Epoxy filled unit (moisture resistant, Q, R (5mm), cases only)
601³	7mm, backlit display (R or S case only)
701	7mm, non-backlit display (R or S case only)

Ο	Curtis Logo
N^2	No Logo

5 OPERATING VOLTAGE

0512D	5–12VDC nom., 4.75–15VDC abs.
1248D	12–48VDC nom., 9–60VDC abs.
48150D	48–150VDC nom., 36–185VDC abs.
0512D0612A	5–12VDC nom., 4.75–15VDC abs., 6–12VAC nom., 5–15VAC abs.
1248D2060A	12–48VDC nom., 9–60VDC abs., 20–60VAC nom., 15–75VAC abs.
48150D100230A	48–150VDC nom., 36–185VDC abs., 100–230VAC nom., 75–270VAC abs.

NOTES:

- Only models offered: 700LN001N1248D2060A, 700LN001N48150D100230A and 701LN001N1248D
- 2 Custom logos are available.
- 3 Backlight available on 7mm R or S cases only.

Solid State Digital Hour Meters & Counters



WIRING GUIDE

Case Style	Pin 1	Pin 2	Pin 3	Pin 4	Pin 5	Pin 6
D, F, T, J,Q, R (5mm), Y & Z	V+	V-	I	R	N/A	N/A
L	V+	V-	I	N/A	N/A	N/A
R (7mm), S	V+	V-	R	I	L	N/A

V+: Operating voltage

V-: Common (ground)

I: Enable (Optional, use operating voltage to power this pin to record elapsed time (701) or increment count (703).

R: Reset (Optional, supply with operating voltage when unit is to be reset to 0.)

L: Lighting control (Optional, 9–15VDC absolute only, regardless of operating voltage.)

NC: No connection



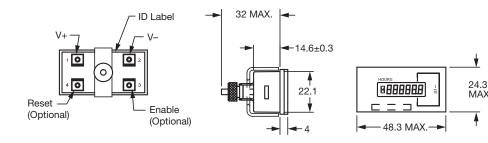




DIMENSIONS mm

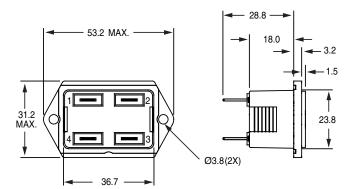
Case Style D

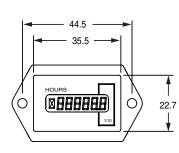




Case Style F/T







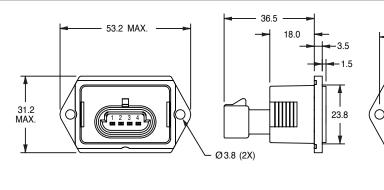
44.5

88888

36.7

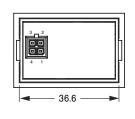
Case Style J

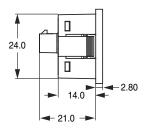


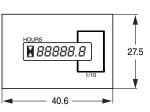


Case Style L









22.7

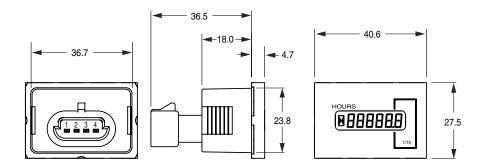


Solid State Digital Hour Meters & Counters

DIMENSIONS mm continued

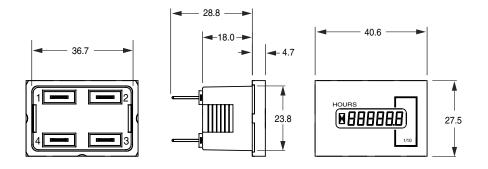
Case Style Y





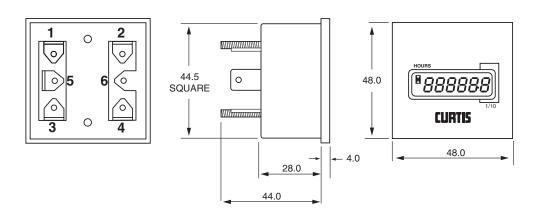
Case Style Z





Case Style S





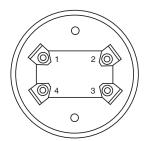


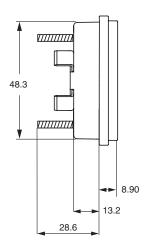


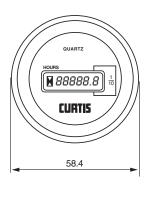
DIMENSIONS mm continued

Case Style Q



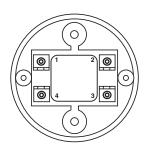


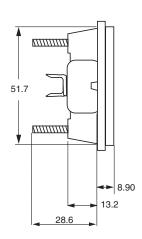


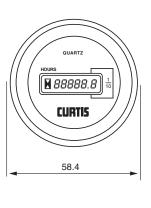


Case Style R (5mm)



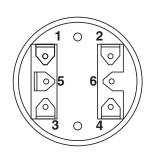


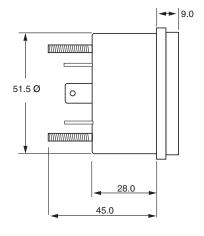


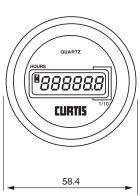


Case Style R (7mm)









Solid State Digital Hour Meters & Counters

700 SERIES HARDWARE

Case Style	F,	т	G	,J	Q,I	R,S	[١	/	2	<u>z</u>
Shipping Style	Carton	Bulk	Ви	ılk	Carton	Bulk	Carton	Bulk	Carton	Bulk	Carton	Bulk
Steel Slot Screws	2	2	2	2								
Steel Hex Nuts		2		2		2		1				
Plastic Thumb Nuts					2		1					
Lock Washers	2	2	2	2	2	2	1	1				
Faston Terminals	4				4						4	
Plastic Bracket									1	1	1	1
Metal U Bracket					1	1						

Note: L case does not require mounting hardware.

ACCESSORIES

Curtis P/N	Description						
17607303	Plastic mounting bracket for F, T, J, Y & Z models						
12237003	External Dash Mounting Bracket for 52mm round gauges						
13210001	Meter Guard (1 box of 10 meter guards) R & Q models						
13515801	3-Hole Mounting Kit, for Ø2.53" mounting holes						
13515905	3-Hole Mounting Kit, for Ø2.44" mounting holes						
15336002	Gasket for F, T and J cases						
15336003	Gasket for R (5mm) case						
15336005	Gasket for Q and R (7mm) cases						

WARRANTY Two year limited warranty from time of delivery.





is a trademark of Curtis Instruments, Inc.

Specifications subject to change without notice

©2024 Curtis Instruments, Inc.

50011 Rev S 12/24